





THE 2020 LEXUS ES

ES F SPORT MODELS

The exhilarating ESFSPORT models, including the ESFSPORT Design and ESFSPORT Handling, offer styling and performance upgrades, such as a striking mesh grille and 19-inch wheels. For added performance, the ESFSPORT Handling also offers an Adaptive Variable Suspension system with Sport S+ mode.

ES 300h

Two lightning-fast electric motors combine with a potent 2.5-liter engine for the most powerful ES Hybrid ever. The most fuel-efficient among all non-plug-in luxury vehicles, it features a 44-MPG combined estimate. Low-light pedestriandetection technology and the advanced Mark Levinson PurePlay Surround Sound are available on all ES models.

ES F SPORT Handling shown in Ultra White (left), ESh shown in Iridium (middle), ES shown in Cloudburst Gray (right)

ES 350

Experience a 302-horsepower, 3.5-liter direct injection V6 engine and precision-tuned Direct-Shift eight-speed automatic transmission with paddle shifters. Every ES model features an intuitively positioned touchscreen display and class-leading standard Lexus Safety System+ 2.5.4.5 And, included across the ES line, you'll enjoy the convenience of all-new Lexus Interface and wireless Apple CarPlay®7 integration.

ES 250 AWD

Pave your path with more confidence with all-wheel drive capability—and a 2.5-liter in-line four-cylinder engine for an impressive 28-MPG combined estimate. Featuring the same evocative design and seamless connectivity as its ES 350 counterpart, the ES 250 AWD delivers refined luxury for every season.






DEALER EPROCESS

4













ES shown in Cloudburst Gray⁹


EXHILARATING PERFORMANCE

Offering three powerful engines, all-wheel drive capability and multiple F SPORT models, this is the most engaging ES ever.





Craftsmanship isn't only about creating the finest materials—it's about creating the most visceral experience behind the wheel. After years of research and exhaustive testing, one result is the robust 302-horsepower, 3.5-liter direct injection V6 engine in the ES 350. Further amplifying its performance, an eight-speed automatic transmission delivers intuitive responsiveness and seamless acceleration. Inspiring confidence at every curve, the ES 250 AWD features all-wheel drive capability and a potent 2.5-liter in-line four-cylinder engine. The ES line also includes new aggressive F SPORT models, including the ESFSPORT Design and ESFSPORT Handling. Paddle shifters are also featured on all models, putting the thrill of lightning-fast gear changes at your fingertips.



MORE CONFIDENCE. MORE CONTROL. MORE ROADS.

With its low, wide stance and all-wheel drive capability, the ES takes your driving experience even further.

Explore more roads with more confidence with the all-wheel drive capability and highly responsive, fuel-efficient 2.5-liter in-line four-cylinder engine of the ES 250 AWD. Engineered specifically for the ES, this all-wheel drive system empowers drivers by delivering greater responsiveness and control in a variety of weather conditions. All while sharing the coupe-like styling, highly rigid chassis and low center of gravity of the other ES models.

TWO POWER SOURCES.

ONE EXHILARATING DRIVE.

Available in performanceinspired F SPORT trims, the powerful ES Hybrid is the most fuel-efficient Lexus sedan ever.

Combining next-generation hybrid technology and a highly potent 2.5-liter engine, this is the best of everything the ES has to offer. Its battery is not only remarkably small and lightweight, but also strategically placed as close to the middle of the vehicle as possible for optimized front/rear weight distribution and a lower center of gravity. And with paddle shifters that deliver driving dynamics similar to the ES 250 AWD and ES 350, the ES Hybrid and ES Hybrid F SPORT models bring you closer to the road than ever before. Pairing powerful performance with a 44-MPG combined estimate,² it isn't just the most fuel-efficient Lexus sedan ever—it's the most fuel-efficient among all non-plug-in luxury vehicles,¹ period.



ESh shown in Sunlit Green





$\mathsf{ESFSPORT\,Handling\,shown\,with\,Circuit\,Red\,NuLuxe}^{@}\,\mathsf{and}\,\mathit{Hadori\,Aluminum\,interior\,trim}$


PERFORMANCE-INSPIRED STYLING

A new take on FSPORT. With bold exteriors that catch your eye. And with the new FSPORT Handling, an interior to ignite your passion for driving.

From sliding gauges inspired by the world-renowned LFA supercar to Circuit Red-trimmed sport seats with enhanced bolsters, every aspect of the ES F SPORT Handling's interior is designed to ignite your senses. The sport steering wheel features the same varied grip profile used in the high-performance LC for optimal control. Strikingly styled from the ground up, the new ES F SPORT Handling and ES F SPORT Design models also feature more aggressive front and rear fascias, and exclusive 19-inch wheels with a daring Gloss Black finish.







ES shown in Matador Red Mica



Built on a highly rigid platform, the ES features a dynamic stance and a sleek, coupe-like silhouette inherited from the flagship LS. Elevating illumination to an art form, the ES demands a double-take with distinctive available ultra-compact Premium Triple-Beam LED headlamps, sleek LED taillamps, and daytime running lights adorned with the signature L shape.

EVOCATIVE DESIGN


With a long, wide and athletic stance, as well as a sleek grille design, the ES is captivating from every angle.





BOLDLY STYLED. METICULOUSLY REFINED.

With sculpted character lines and striking headlamps, the 2023 ES pairs daring exterior design with innovative engineering for a dynamic yet refined ride. Boasting an incredibly low center of gravity and a forward-leaning stance, the ES doesn't just make you feel more connected to the road, it helps you hear less of it. Building on the sound-dampening capabilities of the flagship LS, the ES features numerous components that minimize engine vibration and significantly reduce road noise, allowing you to focus on what matters most—the drive.





Exclusively available on the ES F SPORT Handling, the *Hadori* Aluminum trim is inspired by a traditional Japanese sword-making technique. Our Lexus *takumi* master craftsmen exhaustively researched the centuries-old process, and then developed a special polishing technique to mimic the design. The result? A one-of-a-kind interior trim with exceptional depth and luster. Complementing this ornamentation, intricate hand-stitching on the dash provides a unique tactile quality and dimension that elevate the interior even further.



Every curve, innovation and feeling is a product of mastery.

From the hand-stitching on the dash to the available *Hadori* Aluminum accents and three-dimensional quilted seat design, this is the epitome of unconventional craftsmanship. In addition to the distinctive Open-Pore wood trims, the ES inherits the precision-crafted steering wheel found in the uncompromising LS. By measuring the distribution of palm pressure on multiple points of the wheel during countless hours of test-driving, its unique shape was created to provide the most natural grip regardless of hand position. And pairing optimal performance with optimal comfort, it offers heating around its entire circumference.








DEALER CPROCESS

LUXURY, CENTERED AROUND YOU.


Experience where refinement and innovation combine in a driver-centric cockpit with the largest available touchscreen in its class.⁴

With contemporary styling and cutting-edge technology, the ES offers a refreshing point of view on modern luxury. Discover thoughtful amenities like 10-way power-adjustable seats with available heating and ventilation, designed to envelop you and connect you to the road. Unlike conventional ventilated seats, these pull air directly from the climate-control system to more effectively and efficiently cool you. These refined luxuries are complemented by numerous expressions of modern style and technology—from an intuitively positioned available 12.3-inch touchscreen display to available ambient lighting that accentuates the sculpted lines throughout the cabin.



ESh shown with Palomino semi-aniline leather and Open-Pore Brown Walnut interior trim





ESh shown with Apple CarPlay⁷ integration and Palomino semi-aniline leather interior trim

34




Accessed through a convenient touchscreen display, the ES offers numerous breakthroughs, from wireless Android Auto^{TM12} compatibility to the Mark Levinson PurePlay sound system. Utilizing advanced soundstage technology, this system features speakers placed higher within the cabin to reduce reflections and create tonal synergy and nuances not found in any other vehicle. The result: audio that's not only heard, but experienced.

CONNECTIVITY REDEFINED

Featuring Lexus Interface⁶ and innovations including wireless Apple CarPlay compatibility and available class-exclusive audio technology,⁴ the ES helps keep you more connected than ever before.











INNOVATION AT YOUR COMMAND

LEXUS INTERFACE

The new Lexus Interface⁶ connects you like never before. Among the benefits offered by an active Drive Connect¹³ trial or subscription, Intelligent Assistant enables you to control most features with just your voice, and gets smarter over time. Cloud Navigation¹³ offers more accurate directions. While Profiles⁶ allows different drivers to create personalized settings that can go from vehicle to vehicle. Wireless charging¹⁴ and compatibility with Apple CarPlay⁷ and Android Auto¹² offer the ultimate in convenience.

WIRELESS ANDROID AUTO

With new wireless access to Android Auto, you can seamlessly cast your device's interface onto the vehicle's new touchscreen display. Play your music via your favorite apps such as Spotify^{®15} and Pandora,[®] send messages through a range of commonly used apps like WhatsApp,^{®16} navigate with Google Maps,¹⁷ and request information—all with your voice. Just say "Hey Google" to get started. For added convenience, Android Auto can also help shorten your commute by automatically finding alternate routes if it detects heavy traffic.

WIRELESS APPLE CARPLAY

With new wireless access to Apple CarPlay, you can access the same familiar interface from your iPhone® through the vehicle's multimedia display. Simply connect your iPhone to get directions, make calls, send and receive messages via Siri,®18 and get access to your favorite apps like Waze,™ Spotify and Apple Audiobooks.™

INTELLIGENT ASSISTANT

With active Drive Connect¹³ trial or subscription, the Intelligent Assistant feature is always with you, offering unprecedented convenience. By simply saying "Hey Lexus," you can adjust cabin temperature, add navigation points, change audio selections and more.

HEAD-UP DISPLAY

The available 10.2-inch full-color Head-Up Display can project key information, including speed, current gear and rpm onto the windshield. Display information can also be adjusted to suit the driver.

PANORAMIC VIEW MONITOR

This available system²⁰ utilizes four high-resolution cameras mounted on the front, sides and rear of the vehicle to give you a bird's-eye view of the near environment. Moving View and See-Through View options create a composite image of the vehicle's surroundings as on-screen guides assist with parking and tight maneuvering. The advanced Panoramic View Monitor is also linked to the Rear Cross-Traffic Braking system,²¹ which is designed to help you avoid a potential collision with a static object, or even a pedestrian.

HANDS-FREE POWER TRUNK

The available power open/close trunk with kick sensor can be operated using a button on the key fob, the trunk lid or next to the steering wheel. For added convenience when your hands are full, the open/close function can be performed by waving your foot under the rear bumper.

PROFILES

The profile preferences feature⁶ enables you to personalize a variety of settings, including preferred temperature, audio and with an active Drive Connect¹³ trial or subscription, navigation settings. Profiles⁶ can automatically recognize your key fob or compatible smartphone to ensure things are perfectly set up each time you access your Lexus.

DELIVERY AND TECHNOLOGY SPECIALISTS

To help you get the most out of these and other features in your new Lexus, a Vehicle Delivery Specialist will walk you through nearly every setting and function you desire. And to answer questions that arise after delivery, a Vehicle Technology Specialist can offer expert guidance in person or without you ever leaving the driveway via camera-enabled apps like FaceTime. Learn more about these complimentary services at lexus.com/specialists.

36 BEALER GEROCESS

PEACE OF MIND, STANDARD

Presenting Lexus Safety System+ 2.5, a class-leading integrated suite^{4.5} of the most advanced standard active safety equipment ever included in a Lexus ES.

PRE-COLLISION SYSTEM WITH PEDESTRIAN DETECTION

With enhanced radar and camera capabilites, this system²² features left-turn intersection detection of a pedestrian or vehicle. It can also help detect the vehicle ahead, a preceding bicyclist in daytime, and a preceding pedestrian in daytime and low-light conditions. Should it detect a potential frontal collision, it can help provide steering assist and can automatically brake to help mitigate or avoid a collision.

LANE TRACING ASSIST

When All-Speed Dynamic Radar Cruise Control²³ is enabled, this hands-on system²⁴ monitors visible lane markings and can recognize vehicles ahead. To help the driver keep their vehicle centered in the lane, it can provide steering assistance. Designed for peace of mind, the system can even be used in traffic and on highways with gradual curves.

LANE DEPARTURE ALERT WITH STEERING ASSIST

This system²⁵ utilizes a camera to monitor visible lane markings. If an inadvertent lane departure is detected at speeds above 32 mph, the system is designed to warn you so that you can steer back into the lane, and can even take slight corrective measures to help keep you within your visibly marked lane.

ROAD SIGN ASSIST

This system²⁶ uses a built-in camera to help provide road sign information in the instrument panel. In addition to displaying speed limit information, the system can alert you of certain detected signs you otherwise might have missed.

ALL-SPEED DYNAMIC RADAR CRUISE CONTROL

This system²³ helps detect an upcoming curve and may lower your speed accordingly. It also helps you maintain a preset speed and following distance from the vehicle ahead. Whether at highway speeds or in stop-and-go traffic, the system is designed to detect if you get closer than the preset distance and can automatically slow your vehicle—even to a complete stop.

INTELLIGENT HIGH BEAMS

To help provide greater visibility for you as well as other drivers, Intelligent High Beams²⁷ offer added illumination to help keep you focused on the road. When the road ahead is clear, the system defaults to high-beam mode, then temporarily switches to low beams when it detects the headlamps or taillamps of vehicles ahead.





ES 250

203

IN-LINE 4

ENGINE

2.5

AWD

8-SPEED

DIRECT-SHIFT AUTOMATIC TRANSMISSION

8.6

0-60 MPH (SEC)30

25/34/28

CTY / HWY / CMB ESTIMATED MPG³¹

25/34/28

ESTIMATED MPG³¹ (ES 250 F SPORT AWD) ES 350

302

HORSEPOWER

V6

ENGINE

3.5

LITER

FWD

STANDARD

8-SPEED

DIRECT-SHIFT AUTOMATIC TRANSMISSION

6.6

0-60 MPH (SEC)³⁰

22/32/26

CTY / HWY / CMB ESTIMATED MPG³¹

22/31/25

CTY / HWY / CMB ESTIMATED MPG³¹ (ES 350 F S PORT) ES 300h

215

TOTAL SYSTEM HORSEPOWER

IN-LINE 4

ENGINE + LEXUS HYBRID DRIVE

2.5

FWD

ECV1

ELECTRONICALLY CONTROLLED CONTINUOUSLY VARIABLE TRANSMISSION

8.

0-60 MPH (SEC)30

43/44/44

CTY / HWY / CMB ESTIMATED MPG³¹

43/44/44

CTY / HWY / CMB ESTIMATED MPG³¹ (ES 300h F SPORT)

WHEELS

In addition to two striking wheel options, the ES offers a noise-reduction wheel that forces sound waves through resonator holes, increasing friction and conveying unwanted sound energy into heat energy that's then dissipated into the air. For a stylish ride made that much smoother.



17-in

Twin-V-spoke alloy wheels with Dark Metallic and machined finish STANDARD ES, ESh, Premium Package



18-in

Split-10-spoke alloy wheels with two-tone Black and machined finish STANDARD Luxury AVAILABLE Premium Package



18-in

Split-five-spoke alloy noise-reduction wheels with high-gloss finish STANDARD Ultra Luxury AVAILABLE Premium Package





19-in

Split-five-spoke alloy wheels with Gloss Black finish STANDARD FSPORT Design, FSPORT Handling

DIMENSIONS

OVERALL LENGTH 195.9 IN / WHEELBASE 113.0 IN / WIDTH 73.4 IN (MIRRORS FOLDED) / HEIGHT 56.9 IN (ES 350, ES 300h), 57.1 IN (ES 250 AWD)



ES FEATURES



ES

Standard features:

SmartAccess³² with push-button Start/Stop

Drive Mode Select

Paddle shifters

Power moonroof

Lexus Interface⁶ with 8-in multimedia touchscreen display

Lexus 10-speaker Premium Sound System

Wireless Apple CarPlay®7 integration

Wireless Android Auto^{TM12} compatibility

 $Sirius XM^{33}\, 3\hbox{-month Platinum Plan trial subscription included}$

Bluetooth®34 and USB35 smartphone connectivity

Subscription-free Traffic and Weather updates via HD Radio^{TM36}

Lexus app (Remote Connect³⁷ engine start, service scheduling, Vehicle Health Reports/Alerts³⁸ and more)

Safety Connect,³⁹ Service Connect,³⁸ Remote Connect,³⁷ Wi-Fi Connect⁴⁰—with AT&T Wi-Fi hotspot trials and Integrated Streaming (Apple Music^{®41} and Amazon Music⁴²) compatibility. Paid subscription required after trial. 4G network dependent. See lexus.com/interface for details.

Drive Connect¹³ capability with Cloud Navigation, Intelligent Assistant (Hey Lexus), and Destination Assist⁴³ available by subscription. 4G network dependent. See lexus.com/interface for details.

Color LCD multi-information display

Dual-zone climate control with interior air filters, smog sensor and automatic recirculation mode

Perforated NuLuxe®44 interior trim

10-way power-adjustable front seats

Bi-LED headlamps

LED taillamps and daytime running lights

17-in twin-V-spoke alloy wheels with Dark Metallic and machined finish

Backup camera with dynamic gridlines⁴⁵

Blind Spot Monitor²⁸ with Rear Cross-Traffic Alert⁴⁶

Vehicle Stability Control⁴⁷

10 standard airbags⁴⁸

Lexus Safety System+ 2.5⁵

Complimentary maintenance services.⁴⁹ (Please refer to the *Warranty and Services Guide* for details.)



LUXURY

Includes ES features with Premium Package, and adds or replaces:

18-in split-10-spoke alloy wheels with two-tone Black and machined finish

Performance dampers

Quilted and perforated semi-aniline leather interior trim

Heated wood- and leather-trimmed steering wheel

Windshield wiper de-icer

Wood trim with ambient lighting

Driver's-seat power cushion extender

14-way power-adjustable driver's seat

Power rear sunshade

Intuitive Parking Assist with Auto Braking 50 and Rear Cross-Traffic Alert 46

Options:

18-in split-five-spoke alloy noise-reduction wheels

Mark Levinson®51 17-speaker, 1,800-watt PurePlay Surround Sound

Lexus Interface⁶ with 12.3-in touchscreen display; Drive Connect¹³ with Cloud Navigation, Intelligent Assistant (Hey Lexus), and Destination Assist trial.⁴³ Paid subscription required after trial. 4G network dependent. See lexus.com/interface for details.

Head-Up Display

Premium Triple-Beam LED headlamps

Intuitive Parking Assist with Auto Braking,⁵⁰ Rear Pedestrian Detection⁵² and Panoramic View Monitor²⁰

Power open/close trunk with kick sensor

Panorama glass roof¹⁰ (ES 350 models only)

Rear spoiler



ULTRA LUXURY

Includes ES Luxury features, and adds or replaces:

18-in split-five-spoke alloy noise-reduction wheels

Intuitive Parking Assist with Auto Braking,⁵⁰ Rear Pedestrian Detection⁵² and Panoramic View Monitor²⁰

Lexus Interface⁶ with 12.3-in touchscreen display; Safety Connect³⁹; Service Connect³⁸; Remote Connect³⁷; Drive Connect¹³ with Cloud Navigation, Intelligent Assistant (Hey Lexus), and Destination Assist; Wi-Fi Connect⁴⁰—with AT&T Wi-Fi hotspot trials and Integrated Streaming (Apple Music^{®41} and Amazon Music⁴²) compatibility. Paid subscription required after trial. 4G network dependent. See lexus.com/interface for details.

Power rear sunshade with manual rear-door sunshades

Power open/close trunk with kick sensor

Head-Up Display

Options:

Mark Levinson 17-speaker, 1,800-watt PurePlay Surround Sound Premium Triple-Beam LED headlamps Panorama glass roof¹⁰ (ES 350 models only)

Rear spoiler





ES F SPORT FEATURES



FSPORT DESIGN

Includes ES features with Premium Package, and adds or replaces: F SPORT 19-in split-five-spoke alloy wheels with Gloss Black finish F SPORT exterior styling, including unique front bumper, grille surround and rear spoiler

Options:

Intuitive Parking Assist with Auto Braking⁵⁰ and Rear Cross-Traffic Alert⁴⁶

Mark Levinson 17-speaker, 1,800-watt PurePlay Surround Sound Lexus Interface⁶ with 12.3-in touchscreen display; Drive Connect¹³ with Cloud Navigation, Intelligent Assistant (Hey Lexus), and Destination Assist trial.⁴³ Paid subscription required after trial. 4G network dependent. See lexus.com/interface for details.

Wood trim with ambient lighting

Head-Up Display

Premium Triple-Beam LED headlamps

Power rear sunshade

Power open/close trunk with kick sensor

Panorama glass roof¹⁰ (ES 350 models only)





FSPORT HANDLING (ES 350, ES 300h)

Includes ES F SPORT Design features, and adds or replaces:

Front-wheel drive

Active Noise Control

F SPORT interior details, including *Hadori* Aluminum trim, aluminum pedals and black headliner

A FSPORT heated leather steering wheel

F SPORT bolstered heated and ventilated front seats

F SPORT-tuned Adaptive Variable Suspension

Leather-trimmed shift knob and steering wheel with F SPORT logo

 $Performance-inspired\ instrumentation\ with\ sliding\ bezel$

Drive Mode Select with Sport S/S+ and Custom modes

Performance dampers

Options:

Intuitive Parking Assist with Auto Braking,⁵⁰ Rear Pedestrian Detection⁵² and Panoramic View Monitor²⁰

Mark Levinson 17-speaker, 1,800-watt PurePlay Surround Sound

Lexus Interface⁶ with 12.3-in touchscreen display; Drive Connect¹³ with Cloud Navigation, Intelligent Assistant (Hey Lexus), and Destination Assist trial.⁴³ Paid subscription required after trial. 4G network dependent. See lexus.com/interface for details.

Head-Up Display

Premium Triple-Beam LED headlamps

B Power rear sunshade

Power open/close trunk with kick sensor

PACKAGES

PREMIUM PACKAGE (ES 250 AWD, ES 350, ES 300h)

Wood trim

C Lexus Memory System for driver's seat, outside mirrors and steering wheel

Power tilt-and-telescopic steering column

Easy entry (driver's seat and tilt-and-telescopic steering wheel)

Heated and ventilated front seats

Wireless charger¹⁴

Heated leather steering wheel

Power-folding outside mirrors with auto tilt-down in reverse

Intuitive Parking Assist with Auto Braking 50 and Rear Cross-Traffic Alert 46

Rain-sensing windshield wipers

Windshield wiper de-icer





INDIVIDUAL OPTIONS

Wood trim with ambient lighting (ES with Premium Package, F SPORT Design)

 $18\hbox{-in split-}10\hbox{-spoke alloy wheels with two-tone Black and machined finish (ES with Premium Package)}$

SmartAccess³² card key (available on all models)



46 DEALER EPROCESS

INTERIOR & TRIM

EXTERIOR

MACADAMIA NULUXE OR SEMI-ANILINE LEATHER	PALOMINO NULUXE OR SEMI-ANILINE LEATHER	ACORN NULUXE OR SEMI-ANILINE LEATHER	CIRCUIT RED NULUXE	BLACK NULUXE OR SEMI-ANILINE LEATHER	WHITE NULUXE	OPEN-PORE BLACK	OPEN-PORE BROWN WALNUT	STRIATED BLACK FILM	HADORI ALUMINUM	ASH BAMBOO

MACADAMIA NULUXE®44	•=
MACADAMIA SEMI-ANILINE LEATHER	•
PALOMINO NULUXE	•■◆ •■
PALOMINO SEMI-ANILINE LEATHER	•■
ACORN NULUXE	•■ •■
ACORN SEMI-ANILINE LEATHER	•
CIRCUIT RED NULUXE	A
BLACK NULUXE	• II •
BLACK SEMI-ANILINE LEATHER	•■
WHITE NULUXE	A

	ULTRA WHITE*	EMINENT WHITE PEARL*	IRIDIUM⁺	MOONBEAM BEIGE METALLIC	CLOUDBURST GRAY*	SUNLIT GREEN	NIGHTFALL MICA	CAVIAR	OBSIDIAN	MATADOR RED MICA	ULTRASONIC BLUE MICA 2.0*
******		• =	• =	• =	•=	•=	•=	• =	•=	• =	
		•=	• =	•=	•=	•=	•=	•=	• =	•=	
	•	•=	•=+	•=	•=•	•=	•=	•=•	•=+	•=+	•
		• 🔳	• =	•=	•=	•=	•=	•=	•=	•=	
		A E					- =		- =	_	
		•=	•=	•=		•=				•	
		•=	•=	•=	•=	•=	•=	• =	•	•=	
	A	• =	• =	• =	• =	•	• •	• I	•=	•=	
	^	•=	•=	•=	• =	•=	•=	• 🛮 🗸	•=	• II A	A

ACCESSORIES

The Lexus accessory line is as elegant and well-crafted as your exquisitely designed Lexus vehicle. And ours are the only Lexus accessories that are warranted for up to $48 \text{ months}/50,000 \text{ miles}^{54}$ and honored at every Lexus dealership in the nation. For more, please visit lexus.com/accessories.















Previous model year shown

- A All-weather floor liners⁵⁵
 All-weather trunk tray
 Alloy wheel locks
- B Body side moldings

 Cargo net

 Carpet floor mats⁵⁵
- C Carpet trunk mat

 Door edge film by 3M^{TM56}
- D Door edge guards
 Emergency assistance kit
 First aid kit
 Glass breakage sensor
- E Illuminated door sills
- F Illuminated trunk sill

 Key gloves with Lexus logo

 Lexus Universal Tablet Holder⁵⁷
- G Paint protection film by 3M^{TM58} Rear bumper appliqué

F SPORT ACCESSORIES

Carpet floor mats⁵⁵

Key gloves with F SPORT logo

Rear bumper appliqué

DISCLOSURES

WARRANTY Four-year/50,000-mile Lexus Limited Warranty. Six-year/70,000-mile Powertrain Warranty. Six-year/unlimited-mileage Corrosion Perforation Warranty. Eight-year/100,000-mile Hybrid System Warranty. Ten year/150,000-mile Hybrid Battery Warranty. All warranties with zero deductible. See the ES Warranty and Services Guide at your Lexus dealer for details.

1. 2023 Lexus ES 300h vs. 2022/2023 competitors. Excludes plug-in luxury hybrid vehicles. Based on manufacturer-projected MPG ratings for 2023 Lexus ES 300h and information from fueleconomy, gov as of 7/21/2022. 2. Projected EPA-estimated MPG rating 43city/44hwy/44comb for 2023 Lexus ES 300h as determined by manufacturer. EPA estimates not available at time of publishing. Use for comparison purposes only. Your mileage will vary for many reasons, including your vehicle's condition and how/where you drive. See www.fueleconomy.gov. 3. The Pedestrian Detection System is designed to detect a pedestrian or bicyclist ahead of the vehicle, determine if impact is imminent and help reduce impact speed. It is not a substitute for safe and attentive driving. System effectiveness depends on many factors, such as speed, size and position of pedestrian or bicyclist, and weather, light and road conditions. See Owner's Manual for additional limitations and details. 4.2023 ES vs. 2022/2023 competitors. Information from manufacturers' websites as of 6/1/2022. 5. Lexus Safety System + 2.5 effectiveness is dependent on many factors including road, weather and vehicle conditions. Drivers are responsible for their own safe driving. Always pay attention to your surroundings and drive safely. See Owner's Manual for additional limitations and details. 6. Lexus Interface services depend on factors outside of Lexus control including an operative telematics device, a cellular connection, GPS signal and the availability of a compatible wireless network, without which system functionality and availability may be limited or precluded, including access to response center and emergency support. Service may vary by wehicle and region. Apps and services subject to change at any time without notice. Requires app download/registration and subscription after trial (if applicable). Terms of Use apply. Data usage and charges may apply. See usage precautions and service limitations in Owner's Manual and lexus.com for additional limitations and details. To learn about Lexus' connected services data collection, use, sharing and retention practices, please visit charges may apply. See usage precautions and service limitations in Owner's Manual and lexus.comfor additional limitations and details. To learn about Lexus' connected services data collection, use, sharing and retention practices, please visit https://www.lexus.com/privacyvts. All trials begin on the original date of purchase or lease of a new weblice, with the exception of Wi-Fi for which the trial begins at the time of activation. Paid subscription required after trial in order to continue accessing the respective services. Terms of Use apply. 7. Apps and services are subject to change at any time without notice. Data charges may apply. Apple CarPlay® functionality requires a compatible Phone® connected wirelessly to the vehicle. Apple CarPlay and iPhone are registered trademarks of Apple Inc. 8. Projected EPA-estimated MPIG rating 25city/34hwy/28comb for 2023 Lexus ES 250 as determined by manufacturer. EPA estimates not available at time vehicle. Apple CarPlay® functionality requires a compasible Android vehicle and additional charge. 10. Panorama glass roof is only available on ES 350 models (except ES 350 FSPORT Handling). 11. SULEV vehicles must be rated 90% cleaner than the average new model vehicle. 12. To wirelessly use additional charges. 12. Panorama glass roof is only available on ES 350 models (except ES 350 FSPORT Handling). 11. SULEV vehicles must be rated 90% cleaner than the average new model vehicle. 12. To wirelessly use additional compatible Android smartphone with an activation and product of Google and its terms advised and pany contractive departments. Vehicle uses interface is a product of Google and its terms advised and pany contractive telematics device, a cellular connection, GPS signal, and the availability of a compatible wireless network, without which system functionally and availability may be limited or precluded. Services not available in every city or roadway. Services subject to change at any time without notice. Requires apply were constituted in any time without notice. R cerais. To learn about Lexus connect trial period is at no extra dost and begins on the original rades or purchase of a new vehicle. Paid subscription required after trial (if applicable) to access the service. Terms of Use apply, 14. Gi wireless charging say not be compatible with all mobile phones, MP3/WMA players and like models. When using the wireless charging system, avoid placing metal objects between the wireless charger and the mobile device when charging is active. Doing so may cause metal objects to become hot and could cause burns. 15. Spotify is a registered trademark of Spotify Technology Holding, Apps, prices and services vary by phone carrier and are subject to change at any time without notice. Subject to smartphone connectivity and capability. Data charges may apply. Always drive safely and obey traffic laws. 16. WhatsApp is a registered trademark of WhatsApp inc. 17. Google and Google Maps are trademarks of Google LLC. Always drive safely and obey traffic laws. Functionality depends on many factors outside of Lexus control. Actions and services subject to change at any time without notice. To learn more, go to lexus, com/error more about Lexus data collection, use, sharing and retention practices, please visit https://www.lexus.com/privacyvts/. 18. Always focus on the road while driving. Siri is available on select iPhone/iPad models and requires Internet access. Siri is not available in all languages or all areas and features vary by area. Some Siri functionality and commands are not accessible in the vehicle. See Apple.com and phone carrier for details. Data charges may apply. Siri is a registered trademark of Apple Inc. 19. Apple Audiobooks is a trademark of Apple Inc. All rights reserved. Spotify is a registered trademark of Spotify Technology Holding, Always drive salely and obey traffic laws. Apps, prices and services vary by phone carrier and are subject to change at any time without notice. Subject to smartphone connectivity and capability. Data charges may appty, 20. The Panoramic View Monitor does not provide a comprehensive view of the area surrounding the vehicle. You should also look around outside your vehicle and use your mirrors to confirm surrounding clearance. Environmental conditions may limit effectiveness and view may become obscured. See Owner's Manual for additional limitations and details. 21. Do not rely exclusively on the Rear Cross-Traffic Braking system. Always look over your shoulder and use your mirrors to confirm machine clearance. The pytem cannot prevent all collisions, and performance is dependent on road, weather, and whiche conditions. See Owner's Manual for additional limitations and details. 22. The Pre-Collision System (PCD) with Pdestrain Detection (PD) is designed to determine it impact is imminent and help reduce impact speed and damage in certain frontal collisions involving a vehicle, a pedestrian or a bicyclist. PCS w/PD is not a substitute for sale and attentive driving. System effectiveness and many factors, such as speed, size and position of pedestrian or bicyclist. And weather light and read conditions. See Owner's Manual for additional limitations and details. 22. Promotine Detaction of the control of the produce of depends on many factors, such as speed, size and position of pedestrian or bicyclist, and weather, light and road conditions. See Owner's Manual for additional limitations and details. 23. Dynamic Radar Cruise Control is designed to assist the driver and is not a substitute for safe and attentive driving practices. System effectiveness is dependent on many factors, including road, weather and traffic conditions. See Owner's Manual for additional limitations and details. 24. Lane Tracing Assist (LTA) lane centering function is designed to read visible lane markers and detect other vehicles under certain conditions. It is only operational when DRCC is engaged. See Owner's Manual for additional limitations and details. 25. Lane Departure Alert with Steering Assist is designed to read visible lane markers under certain conditions. It provides a visual and audible alert and slight steering force when lane departure is detected. It is not a collision-avoidance system or a Departure Avert with Steering Assists designed to read visible lane markers under certain conditions. It provides a visual and audition and its additional limitations and details. 26. Do not rely exclusively on Road Sign Assist (RSA). RSA is a driver support system that utilizes the vehicle's forward-facing camera and Navigation System (when data is available) to recognize certain road signs and provide information to the driver via the multi-information display and/or Head-Up Display. Effectiveness is dependent on road, weather, vehicle and sign conditions. Use common sense when using RSA and do not drive distracted. See Owner's Manual for additional limitations and details. 27. Intelligent High Beams operate at speeds above 21 mph. Factors such as a dirty windshield, weather, lighting and terrain limit effectiveness, requiring the driver to manually operate the high beams. See Owner's Manual for additional limitations and details. 28. Do not rely exclusively on the Blind Spot Monitor. Always look over your shoulder and use your turn signal. There are limitations to the function, detection and range of the monitor. See Owner's Manual for additional limitations and details. 29. The Adaptive Front Lighting System helps improve night vision. Situations such as a dirty windshield, rapidly changing light conditions or hilly terrain will limit effectiveness, requiring the driver to manually turn off the system. See Owner's Manual for additional Front Lighting System helps improve night vision. Situations such as a dirty windshield, rapidly changing light conditions or hilly terrain will limit effectiveness, requiring the driver to manually turn off the system. See Owner's Manual for additional limitations and details. 30. Performance figures are for comparison only and were obtained with prototype vehicles obtained with prototype vehicles on condition and how/whereyou drive. See www.lueleconomy.gov. 32. The engine immobilizer is a state-of-the rat-of-the tystem that is initiated when you insert your key into the ignition switch or bring a Smart Access to binto the vehicle. The engine will only start if the code in the transponder chip is determined by manufacture. EPA estimates not available transponder chip is embedded in the key/flob and can be costly to replace. If you lose a key or fob, your Lexus dealer can help or you can go to www.aloa.org to find a qualified locksmith in your area who can perform high-security key service.

33. Trial length and service availability may vary by model, model year or trim. Service will automatically stop at the end of your trial subscription period unless you decide to continue service. If you do not wish to enjoy you can cancel by calling the number below. All Sirius XM services require a subscription, each sold separately by Sirius XM atterns and bow too cancel which includes calling 1-866-635-2349. Some services and features are subject to the overice capabilities and location availability. All these, content and features are subject to the includes calling 1-866-635-2349. Some services and features are subject to the overice capabilities and location availability. All these, content and features are subject to the overice capabilities and location availability. All these, content and features are subject to the overice capabilities and location availability. All these, content and features are subject to the overice capabilities and location availability. All these, content and features are subject to the ove Services subject to change at any time without notice. See usage precautions and service limitations in Owner's Manual and lexus.com. To learn about Lexus' connected services data collection, use, sharing and retention practices, please visit https://www.lexus.com/privacyvts/. The Remote Connect trial period (if applicable) is at no extra cost and begins on the original date of purchase or lease of a new vehicle. Subscription required after trial to access the service. Terms of Use apply. 38. Information provided is based on the last time data was collected from the vehicle and is not real-time data. Service Connect depends on factors outside of Lexus' control, including an operative telematics device, a cellular connection, CPS signal, and the availability of a compatible wireless network, without which system functionality and availability may be limited or precluded. Service may vary by vehicle and region. Requires app download/registration and subscription after trial. Service subject to change at any time without notice. Terms of Use apply. Data charges may apply. Even use the subject to change at any time without notice. Terms of Use apply. Data charges may apply excess the service limitations in Owner's Manual and lexus. com for additional details. To learn about Lexus connected services data collection, use, sharing and retention practices, please visit https://www.lexus.com/privacyvts/. The Service Connect trial period is at no extra cost and begins on the original date of purchase or lease of a new vehicle. Service Connect trial period is at no extra cost and begins on the original date of purchase or lease of a new vehicle. Service Connect trial period is at no extra cost and begins on the original date of purchase or lease of a new vehicle. Service Connect to the connect or point of the purchase or lease of a new vehicle service and trial period is at no extra cost and begins on the original date of purchase or lease of a new vehicle. Service Subject Connect trial period is a cost of the purchase of support. Soien events from the work of the properties of the prope of a compatible wireless network, without which system functionality and availability may be limited or precluded. Wi-ri Connect coverage and service not available everywhere. Valid in the contiguous U.S. and Alaska. Do not drive distracted. Go to att. com/levus for terms and conditions. Data usage and charges apply, Up to 5 devices can be supplied using in-vehicle connectivity. Apps and services subject to change at any time without notice. The Wi-ri Connect trial begins at the time of enrollment and expires the earlier of 3GB of data use or the 1-month trial period ends. Subscription required after trial. Integrated Streaming requires separate subscriptions to third-party provider services. Erms of Use and Apple Musics are trademarks of Apple Inc., registered in the U.S. and other countries. 42. Amazon Music and all related marks are trademarks of Apple longles, inc. or its affiliates. 43. Destination Assist depends on the countries of the control including an operative telematics device, a cellular connection, GPS signal, and the availability of a compatible wireless network, without which system functionality and availability may be limited or precluded. Use common additional limitations and details. To learn about Lexus connection experiences are supplied to the control including an operative telematics device, a cellular connection, use, sharing and retention practices, please wish this Newwell of the properties of the pro the original date of purchase or lease of a new vehicle. Paid subscription required after trial to access the service. 44. NuLuxeis a registered trademark of Toyota Motor Sales, U.S.A., Inc. 45. The backup camera does not provide a comprehensive view of the rear area of the vehicle and you should also look around the vehicle, using mirrors to confirm rearward clearance. Environmental conditions may limit effectiveness and view may become obscured. See *Owner's Manual* for additional limitations and details. 46. Do not rely exclusively on the Rear Cross-Traffic Álert system. Always look over your shoulder and use your mirrors to confirm rear clearance. There are limitations to the function, detection and range of the system See Owner's Manual for additional limitations and details. 47. Vehicle Stability Control is an electronic system designed to help the driver maintain vehicle control under adverse conditions. It is not a substitute for sale and attentive driving practices. Factors including speed, road conditions, weather and driver steering input can all affect whether VS cell be effective in preventing a loss of control. See Owner's Manual for additional limitations and details. 48. Airhag system san Care designed to inflate only under certain conditions and in certain types of serve collisions. To denote see the risk of injury form an inflating airbag, always wears seatbelts and and unright in the middle of the seat safe back as possible. Do not put objects in front of an air bag or around the seatback. Do not use a rearward-facing child seat in any front passenger seat. See Owner's Manual for additional limitations and details. 49. Lexus provides complimentary maintenance for your first two scheduled visits at the earlier of 6 months/5,000 miles and 12 months/10,000 miles. To schedule these services, contact your Lexus dealership. Please refer to your vehicle's Warranty and Services Guide for service details. These services apply to Lexus vehicles registered and normally operated in the continental United States, U.S. territories and Canada. 50. Intuitive Parking Assist with Auto Brake is designed to assist drivers in avoiding potential collisions at speeds of 9 mph or less. Certain vehicle and environmental factors, including an object's speed, shape, and size may affect the system's effectiveness. Always look around outside the vehicle and use mirrors to confirm clearance. See Owner's Manual for additional limitations and details. 51. Mark Levinson is a registered trademark of Harman International Industries, Inc. 52. The Rear Pedestrian Detection System is designed to detect a pedestrian behind the vehicle, determine if impact is imminent and help reduce impact speed. It is not a substitute for safe and attentive driving. System effectiveness depends on many factors, such as speed, size and position of a pedestrian, and weather, light and road conditions. See Owner's Manual for additional limitations and details. 53. Be sure to obey traffic regulations and maintain awareness of road and traffic conditions at all times. Functionality, availability and accuracy of information provided by the system depend on many factors, and service may not be available in every location. Use common sense when relying on information provided. Services and programming subject to change. Updates may be available from your dealer at an additional cost. See
Owner's Manual for additional limitations and details. 54. For accessories purchased at the time of the new-vehicle purchase, the Lexus Accessory Warranty coverage is in effect for 48 months/50,000 miles from the vehicle's in-service date, which is the same coverage as the new-vehicle Basic Warranty. For accessories purchased after the new-vehicle purchase and installed by a Lexus dealer, the coverage is 12 months for the parts and labor, regardless of mileage, from the date the accessory was installed on the vehicle, or the remainder of any applicable new-vehicle warranty, whichever provides greater coverage. Accessories purchased over the counter are covered for 152 months from the date of purchase. Refer to your Lexus Accessory Limited Warranty or documentation that accompanies accessory purchase of overage and conditions. Warranty honored at all Lexus dealerships not antionwide excluding Hawaii. 55. This floor limited to purchase for coverage and conditions. Warranty honored at all Lexus dealerships not antionwide excluding Hawaii. 55. This floor limited to purchase for coverage and conditions. Warranty honored at all Lexus dealerships not antionwide excluding Hawaii. 55. This floor limited to purchase for coverage and conditions. Warranty honored at all Lexus and the purchase of the purchase for coverage and conditions. Warranty honored at all Lexus and the purchase for coverage and conditions. Warranty honored at all Lexus and the purchase for coverage and conditions. Warranty honored at all Lexus and the purchase for coverage and conditions. Warranty honored at all Lexus and the purchase for coverage and conditions. Warranty honored at all Lexus and the purchase for the purchase for coverage and conditions. on top of an existing floor liner or mat. 56. Lexus Genuine Accessory Warranty will only apply when the installation is performed by a trained Lexus-approved installer. See Lexus dealer for details. 57. Lexus Universal Tablet Holder is intended for passengers only. Drivers should always be sure to obey traffic regulations and maintain awareness of the road and traffic conditions at all times. Use of aftermarket accessories may pose an increased risk of injury to occupants in the vehicle in the event of an accident. Tablet, phone, music and video player sold separately. 58. Genuine Lexus Paint Protection Film by 3M. designed for specific sections of the vehicle most prone to chipping and may vary depending on vehicle model. Select applications may require an additional charge. Lexus Genuine Accessory Warranty only applies when installation is performed by a trained Lexus-approved installer. See Lexus dealer for details

Lexus strives to build vehicles to match customer interest, and thus they typically are built with popular options and option packages. Not all options/packages are available separately, and some may not be available in all regions of the country. See lexus.com for information about options/packages commonly available in your area. If you would prefer a vehicle without any or with different options, contact your dealer to check for current availability or the possibility or the possi

51

WHAT AMAZING IDEAS WILL YOU INSPIRE NEXT?

